

It's the little things in life that make the difference.



Home of Quality.

# Added value. For small tractors.

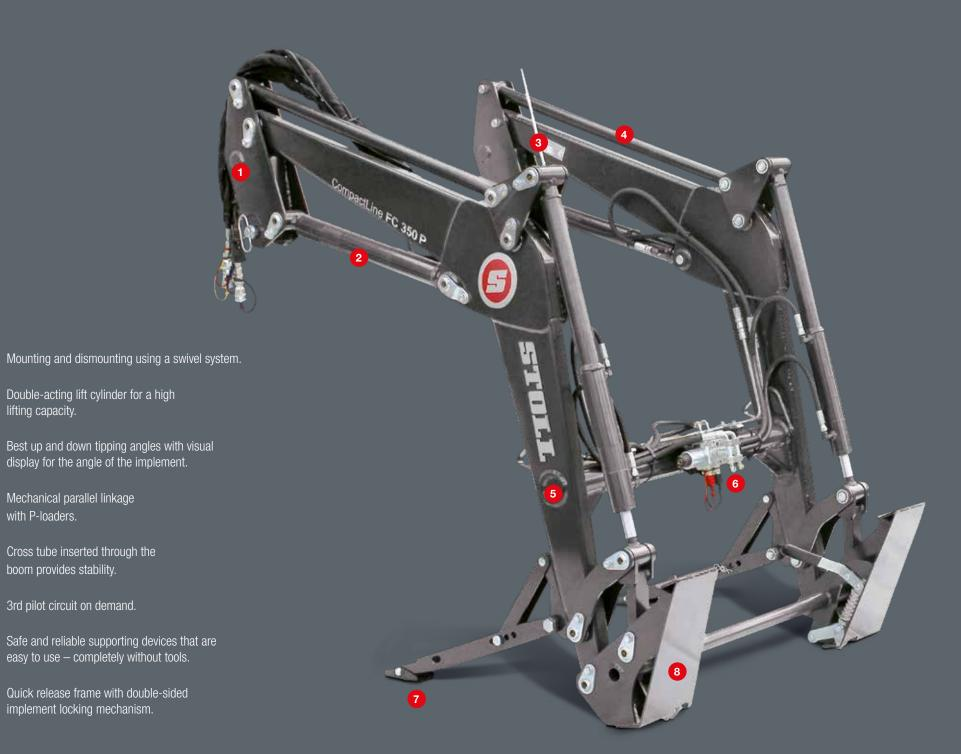
Tight spaces, small areas and narrow streets. This is where Compact tractors are at their best. Because it's all about endurance and manoeuvrability while working at full capacity.

Are you part of the smart group of Compact users? Are you a competent representative of the local council, a dedicated service provider? Are you running a small farm or a dynamic horse farm with all the due diligence, or are you a valuable fruit or wine grower? Then you are well aware that: Perfection in these areas can only be achieved by combining Compact tractors with the right front loaders. Best of all, one of outstanding quality: The STOLL CompactLine!

We combine our technical competence with our customers' most important requirements: Easy to operate. The STOLL CompactLine offers a wide variety of models. From the smallest lifting arms for tractors between 15 and 25 hp, up to the larger FC 550 for tractors of around 60 hp. Compact at full speed ahead.







lifting capacity.

with P-loaders.

5

8

Mechanical parallel linkage

Cross tube inserted through the

boom provides stability.

3rd pilot circuit on demand.

implement locking mechanism.

# Quality comes from know-how.

Know-how means knowledge plus experience. We have been applying this know-how of over 50 years in developing front loaders into our products. You benefit from our accumulated knowledge.

Anyone who chooses a STOLL is in no doubt that: This is where all of our technological expertise comes into play.

High operational reliability, outstanding quality, excellent visibility thanks to well thought-out designs, combined with smart technology — that's what you get with the CompactLine.

- High loading capacity thanks to the double-acting lift cylinder.
- Maximum comfort for the driver with the visual display for the angle of the implement.
- Faster and easier installation and removal with the swivel system.
- Maximum stability: The cross tube is inserted through the boom and welded on both sides.
- The supporting devices are easy to use, no tools required.
- Double-sided implement locking mechanism on Skid Steer quick release frame.
- Can adapt to all jobs thanks to the special range of implements for this series.
- Can also be equipped with practical accessories such as the third pilot circuit, Comfort Drive or the anti-lowering guard.







## Compact and comfortable.

We promise to offer maximum comfort and intuitive handling. Also in the booming compact class. Quality and service life promised features that are crucial to you.

Then one thing is for sure: whatever you do, you do it professionally. That is why we have integrated the functions and features you need in the STOLL CompactLine. Now you can focus on the job in hand without worrying. While we focus all our efforts on you.

#### **NEW!**

#### STOLL swivel system



The loader and tractor are securely connected together with the special swivel system.

The front loader can be dismounted and stored on the ground just in a few simple steps. Using the control unit, the mounting column is pivoted out of the attachment component, the support devices are lowered and the hydraulics are disconnected.

#### 3rd pilot circuit (here as a plug-in coupling)



Making light use of hydraulic implements such as a shovel excavator, top-loading grip, bucket with grapple, grip fork or logging tongs.

#### Anti-lowering guard



Prevents the front loader from suddenly lowering and complies with the requirements of EN 12525/A1.

Does not meet the legal requirements with regard to work baskets.

#### Hydro-fix



Hydro-fix can only be used in combination with Midmount valve.

#### Tool-Fix



Tool-fix cpl. for easy coupling of hydraulic tools.

Comfort-Drive.
Comfortable with extra class.

#### Smooth driving even on bumpy terrain – thanks to the Comfort Drive damping system

- Whether on roads or fields: Wherever the ground is uneven, Comfort Drive smoothly absorbs the bumps.
- This accessory feature reduces the impact of the loader and implement protecting the vehicle.
   The driver's back is also very grateful.
- Good to know: Because the hydraulic accumulator used here is installed below the lifting arms, the external parts do not cause any obstructions. A free view for you.
- Conclusion: Comfort Drive is a high-level solution from STOLL.

#### How does Comfort Drive work?

A nitrogen storage unit is installed under the cross tube. This is filled both with oil and nitrogen. This cushions any vibrations that arise when the tractor is in motion, as the nitrogen spreads out and pushes back the oil. The advantage: Comfort Drive is particularly stable and effective for everyday use.

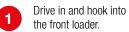






#### This makes attaching implements a quick job







Tilt the implement.



Implement locking mechanism for double-sided use.

#### Skid Steer quick release frame



Skid Steer quick release frame on all front loaders in the CompactLine series makes changing implements quick and easy.

## quick & smooth

### Compact Loader, large selection — The implement program for the CompactLine.

#### Perfect for all jobs – the Compact-Line offers powerful freedom. Even when things get a little tight:

- Digging, gripping or loading STOLL implements offer the right solution for every job. Around the house and yard, forestry, gardening and landscaping!
- The Skid Steer mount for a clear view of your work area. With every implement!
- Small but wow! The light and compact design of the implements fits in superbly with the Compact-Line. Real powerhouses for little hero tractors.







#### Bucket – suitable for all loading work

Order no.	Width in m	Width in m	Depth in m	Volume level heap in m³	Volume heaped in in m³	Weight in kg	
3634460	1,22*	0,45	0,46	0,15	0,17	70	
3533440	1,22	0,57	0,60	0,18	0,21	100	
3495570	1,40	0,57	0,60	0,21	0,24	108	
3478580	1,57	0,57	0,60	0,27	0,31	118	
3478590	1,74	0,57	0,60	0,30	0,35	130	

<sup>\*</sup> for FC 150 P

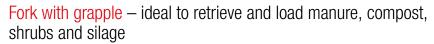
#### Levelling and grab bucket (4-in-1) — four functions in one: Digging, gripping, levelling, quick unloading

Order no.	Width in m	Volume heaped in m³	Weight in kg		
3490770	1,40	0,19	145		
3490780	1,57	0,22	160		
3rd control circ	uit required				

Bucket with grapple – the universal gripping implement: pulpy goods can also be transported thanks to the closed floor

Order no.	Width in m	Height in m	Depth in m	Opening width in mm	Weight in kg	
3535300	1,20	0,67	0,60	950	115	
3535310	1,45	0,67	0,60	950	130	
3rd control circ						





Order no.	Width in m	Height in m	Depth in m	Opening width in mm	Weight in kg					
3535320	1,20	0,69	0,61	950	120					
3535330	1,45	0,69	0,61	950	135					
3rd control circuit required										



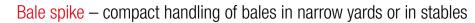
Grip fork – a must-have in forestry and landscape management: It grabs bulky tree prunings and brush with its sturdy tines

Order no.	Width in m	Opening width in mm	Weight in kg						
3508220	1,15	870	130						
3rd control circuit required									



#### Manure fork – for loading manure and compost

Order no.	Width in m	Height in m	Depth in m	Weight in kg		
3509620	1,21	0,56	0,67	68		
3535290	1,45	0,56	0,67	79		





Order no.	Length of tines in mm	Weight in kg	Load capacity in kg		
3486330	800	60	1000		
Frame					
3486100	-	36	-		
Bale tines (detail	ls per piece)				
3486320	800	12	500		
Optional pallet t	tines (details per pi	iece)			
3486290	800	12	500		





#### Pallet fork – the classic choice for loading pallets

Order no.	Load capacity in kg	Length of tines in mm	Weight in kg						
3486070	1.000	800	60						
Frame									
3486100	-	-	36						
Pallet tines (deta	ails per piece)								
3486290	500	800	12						
Optional bale tines (details per piece)									
3486320	500	800	12						



#### Top loading grip – the ideal complement to the pallet fork, to retrieve or load logs

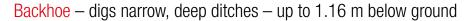
Order no.	Opening width in mm	Weight in kg						
3520780	870	40						
For the CompactLine pallet fork (must be ordered separately)   3rd pilot circuit required								



#### Log fork – grabs and loads tree trunks individually

Order no.	Width in m	Opening width in mm (max.)	Weight in kg								
3556810	0,29	750	115								
Log fork without arm (can be combined with outrigger of backhoe)											
3611140											
Rotator optional	I										
3601520											
3rd control circuit required											





Order no.	Width in m	Working depth below ground (m)	Articulation angle	Weight in kg						
3557480	0,30	1,16	118°	105						
Backhoe withou	Backhoe without outrigger (can be combined with outrigger of log fork)									
3611160										
Equip. Ditching	shovel									
3599580	0,80									
3rd pilot circuit	required									



Three-point hitch — for attaching the implements for the CompactLine on the tractor

Order no.	Payload in kg	Weight in kg			
3601100	500	38			



Adapter frame Euro-Skid — Attaching implements with the Euro-frame to a Skid Steer mounting

Order no.	Weight in kg			
3547310	23,5			



Implement adapter for John Deere Compact front loader – Genuine STOLL quality on John Deere compact loaders

Order no.	Weight in kg			
3571680	30			

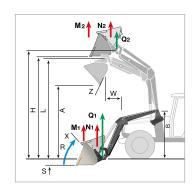
## Obsessed with technology? Here's an overview of all the data!

FC CompactLine				FC 150	FC 250	FC 350	FC 450	FC 550
Туре				P	P	P	P	P
Suitable for tractors with kW/hp			kW hp	11-18 15-25	15-26 20-35	18-37 25-50	26-40 35-55	29-44 40-60
Weight of the tractor			kg	700-1000	800-1300	1.100-1.600	1.500-2.000	1.800-2.300
Lifting capacity in the pivot point of the implement	below above	Q1 Q2	daN	435 350	640 * 540	950 * 790	970 * 920	1.170 * 1.120
Lifting force (blade) 300 mm before the pivot point	below above	N1 N2	daN	390 310	570 480	850 710	870 820	1.050 1.010
Lifting force (pallet) 700 mm before the pivot point	below above	M1 M2	daN	365 295	540 450	800 670	820 780	990 950
Breakout force 750 mm before the pivot point		R	daN	560	850	960	1.010	1.430
Max. lifting height in the implement's pivot point		Н	mm	2000	2.290	2.435	2.590	2.800
Overhead loading height		L	mm	1845	2.130	2.275	2.425	2.630
Dump height		Α	mm	1.340	1.510	1.655	1.805	2.020
Dump width		W	mm	220	250	250	300	500
Digging depth		S	mm	75	85	105	110	120
Pivot point of lifting arms		В	mm	998	1.196	1.196	1.216	1.276
Tilt angle	below	Χ	° degree	48	40	38	41	41
Dump angle	above	Z	° degree	71	80	74	74	70
Pump output rate			l/min.	15	20	25	30	40
Stroke time			sec.	2,5	2,7	3,4	3,3	3,2
Tilting time, implement	below		sec.	1,4	1,5	1,1	1,3	1,1
Dumping time, implement	above		sec.	2,0	2,1	1,6	2,0	1,8
Weight, lifting arms without implement			kg	165	205	230	270	290

The values given are averages. Depending on the type of tractor, these values may deviate up or down. The hydraulic pressure is at 140 bar for the FC 150, and at 170 bar for all other front loaders \* Work with the front loader may only be carried out if there is a suitable rear weight in place due to the risk of the tractor tipping.



FC-P lifting arms with mechanical parallel linkage



1.22 m Skid Steer blade 1.22 m Skid Steer blade 1.40 m Skid Steer blade		FC 150 P	FC 250 P	FC 350 P	FC 450 P	FC 550 P
	3533440		•	•		
1.40 m Skid Steer blade	3634460	•	•			
	3495570			•	•	
1.57 m Skid Steer blade	3478580			•	•	•
1.74 m Skid Steer blade	3478590				•	•
1.20 m Skid Steer bucket with grapple	3535300	•	•	•	•	
1.45 m Skid Steer bucket with grapple	3535310			•	•	•
1.20 m Skid Steer fork with grapple	3535320	•	•	•	•	
1.45 m Skid Steer fork with grapple	3535330			•	•	•
Skid Steer grip fork	3508220	•	•	•	•	•
Skid Steer bale spike	3486330	•	•	•	•	•
Skid Steer pallet fork cpl.	3486070	•	•	•	•	•
Frames for pallets / bales loose	3486100	•	•	•	•	•
Tines for pallet frames loose	3486290	•	•	•	•	•
Tines for bale skewers loose	3486320	•	•	•	•	•
Top loading grip	3520780	•	•	•	•	•
1.21 m Skid Steer manure fork	3509620	•	•	•	•	•
1.45 m Skid Steer manure fork	3535290		•	•	•	•
.40 m Skid Steer levelling and grab bucket (4-in-1):	3490770		•	•	•	•
1.57 m Skid Steer levelling and grab bucket (4-in-1):	3490780				•	•
Skid Steer log fork	3556810			•	•	•
Skid Steer bucket	3557480			•	•	



Wilhelm STOLL Maschinenfabrik GmbH Bahnhofstr. 21 | 38268 Lengede

Phone: +49 (0) 53 44 / 20-222 Fax: +49 (0) 53 44 / 20-49182